Series 7860 • 7860/G

- For high frequency measurements
- Compact design
- Also screwable type
- Inner conductor and outer tip are independently of each other and interchangeable

Mechanical Data • Inner Conductor		
Full Travel	3.70 mm	
Working Travel	2.00 mm	
Pre-Loaded Spring Force	0.65/ 0.95 N	
Spring Force at Working Travel	1.30/ 2.00 N	

Mechanical Data • Outer Conductor		
Full Travel	5.00 mm	
Working Travel	4.00 mm	
Pre-Loaded Spring Force	1.50/ 3.00/ 4.00 N	
Spring Force at Working Travel	4.00/ 6.00/ 8.00 N	

Total Spring Force	
Full Spring Force at Working Travel	5.30/ 6.00/ 7.30/ 8.00/ 9.30/ 10.00 N

Electrical Data • Inner Conductor		
Impedance	50 Ohm	
Frequency Range	up to 6 GHz	


Materials	
Barrel	Brass, gold plated
Spring	Steel, gold plated
Plunger	CuBe, gold plated

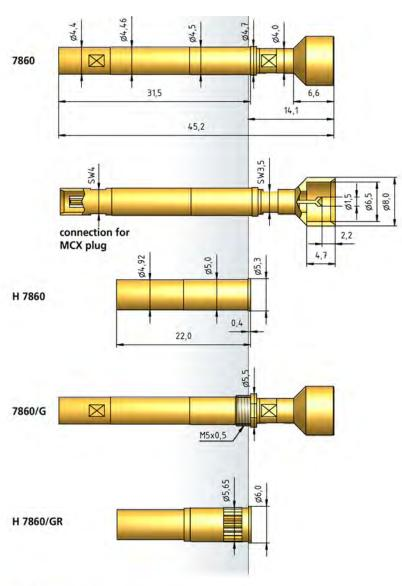
Cable Data	
Туре	Multiflex 86
Length	750 mm
Connector Test Probe	MCX
Connector Testing Technology	SMA

How to Order • Complete Test Probe $\frac{7860/}{1} \frac{G}{2} - \frac{Z4}{3} \frac{A}{4} - \frac{5.3}{5} \frac{N}{6} - \frac{Au}{6} - \frac{8.0/}{7} \frac{1.5}{8} \frac{C}{9}$

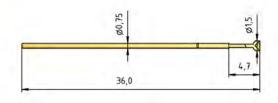
1. Series 2. Variant Threaded Design 3. Outer Conductor Tip 4. Inner Conductor Tip 5. Total Spring Force 6. Tip Plating 7. Inner Tip Diameter 8. Outer Tip Diameter 9. Tip Material (only for CuBe)

R-SMA-m











7860 - A - 1.3 N - Au - 1.5 C 2 4 5 6 3

1. Series 2. Inner Conductor Tip 3. Spring Force 4. Tip Plating

5. Tip Diameter 6. Tip Material (only for CuBe)